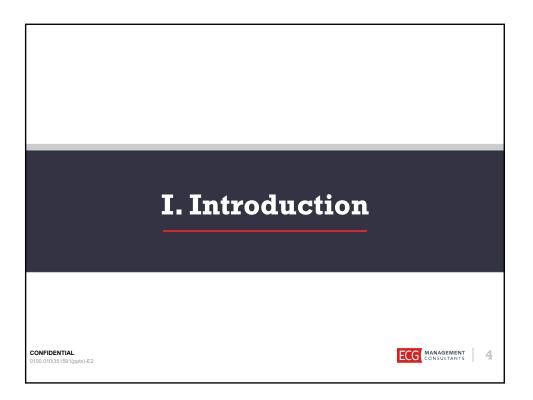
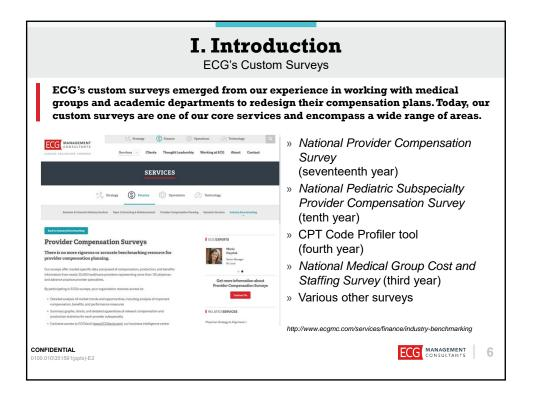


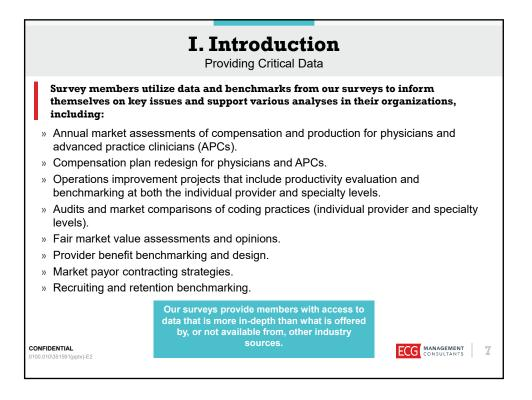


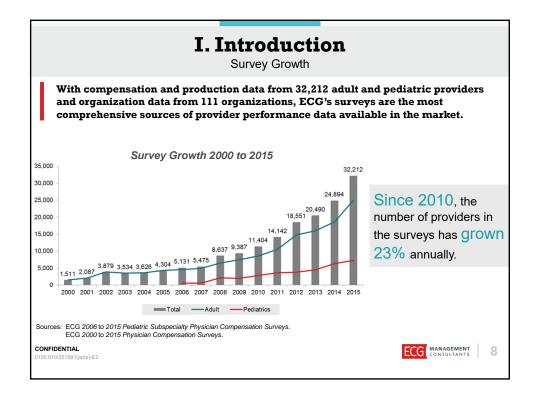
Agenda	
<ul> <li>I. Introduction</li> <li>II. Survey Overview</li> <li>III. ECGVault Overview</li> <li>IV. 2016 Membership</li> </ul>	
Appendix A — 2015 Survey Members Appendix B — 2015 Reported Specialties	
Appendix C — Sample CPT Code Profiler Reports	
CONFIDENTIAL 0100.010/381591(pptx)-E2	ECC MANAGEMENT CONSULTANTS 3

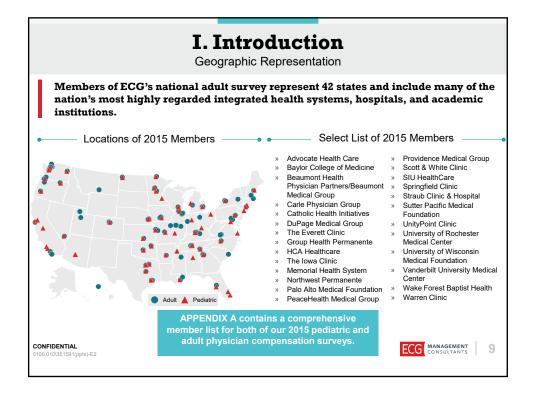


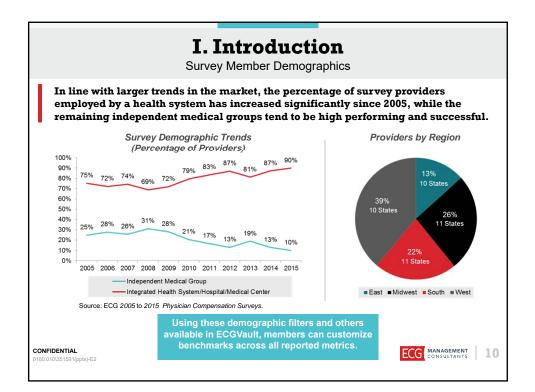


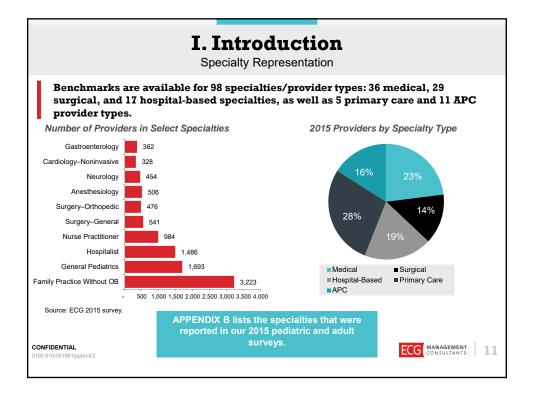





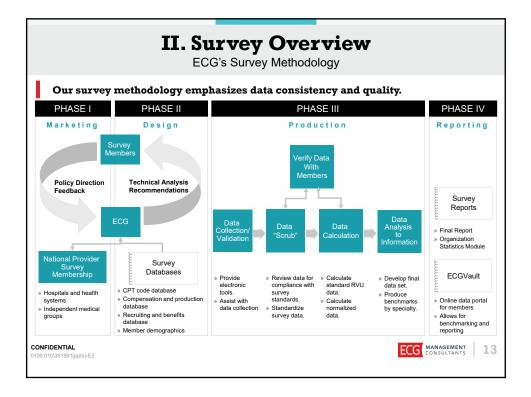


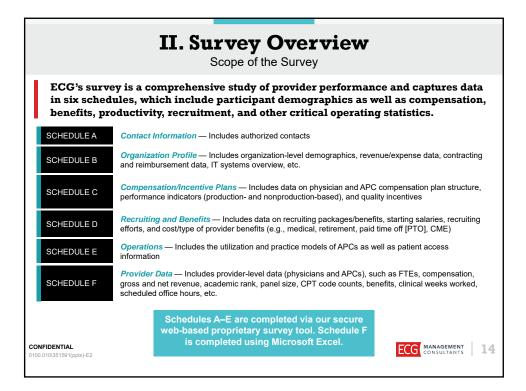




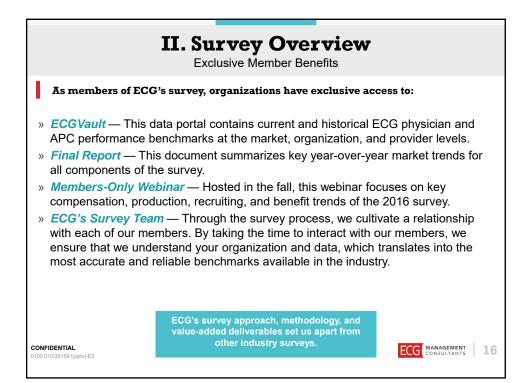







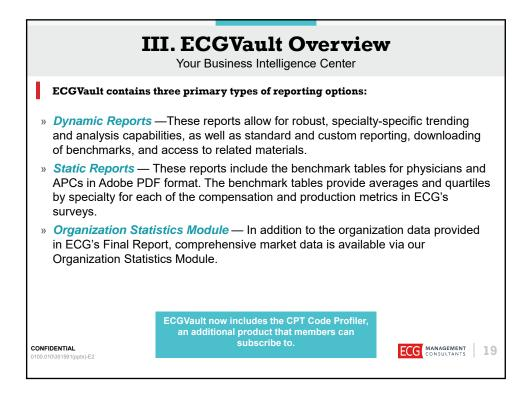


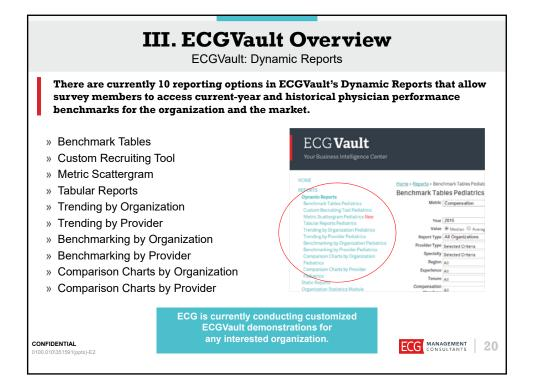
II. Survey Overview Reported Metrics and Key Statistics		
the survey.	prehensive collection of metrics available in	
SELECT COMPENSATION, PRODUCTION, AND BENEFI METRICS BY SPECIALTY	IT SELECT COMPENSATION PLAN, RECRUITMENT, AND OTHER KEY INFORMATION/STATISTICS	
<ul> <li>Clinical and total compensation normalized for full-time effort (base/guaranteed, and call coverage compensation are also available)</li> <li>Nonproduction compensation per clinical FTE, including quality and patient satisfaction earnings</li> <li>Total gross and gross professional revenue per clinical FTE</li> <li>Net collections and net professional collections per clinical FTE</li> <li>Work RVUs (WRVUs) and total RVUs (TRVUs) per clinical FTE</li> <li>Compensation as a percentage of production (gross, gross professional, net, and net professional revenue)</li> <li>Compensation per WRVU and TRVU</li> <li>Gross professional revenue per TRVU</li> <li>Net collections and net professional collections per TRVU and WRVU</li> <li>Panel size per clinical FTE (primary care)</li> <li>Benefit cost per provider and as a percentage of total compensation</li> <li>Retirement cost per provider and as a percentage of total compensation</li> </ul>	<ul> <li>Compensation plan structure by provider type (primary care physicians, surgical specialists, APCs, etc.)</li> <li>Performance indicators in compensation plans by provider type</li> <li>Quality incentives in compensation plans by provider type</li> <li>Physician recruiting offerings, including length of service requirements and value of benefit</li> <li>Starting salary offers and signing bonuses by specialty</li> </ul>	
» Scheduled office-based hours per week ONFIDENTIAL 00.010/351591(pptx)-E2	ECG MANAGEMENT CONSULTANTS 1	



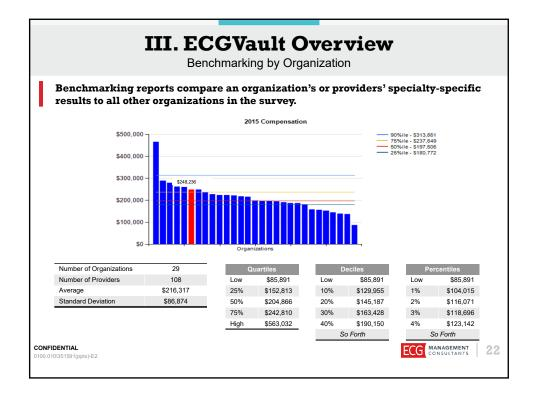


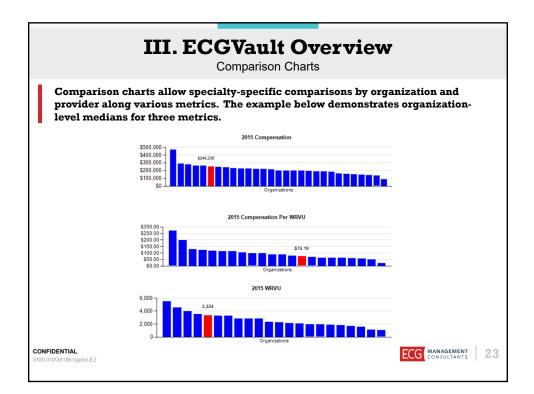


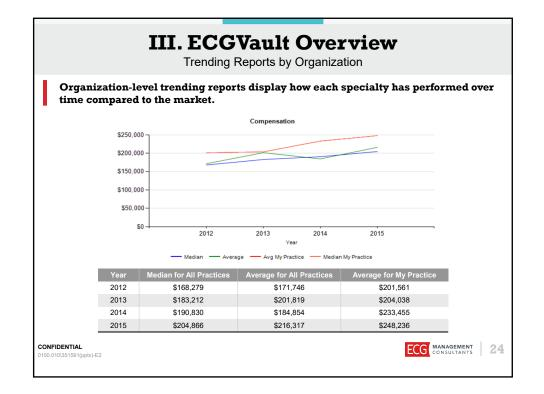


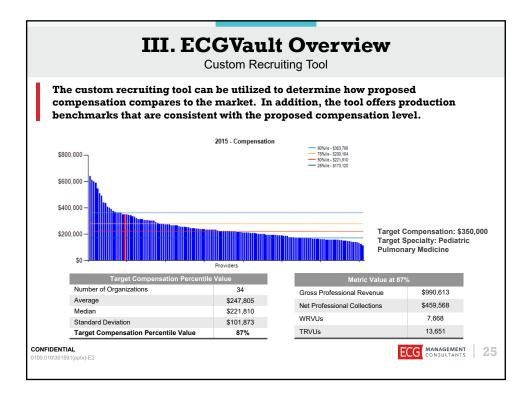


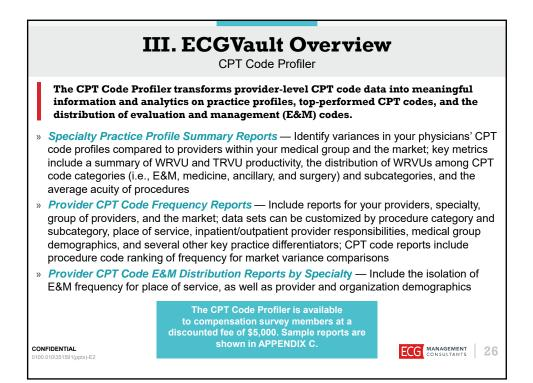
	III. EC	<b>GVaul</b> Reporting		rview	
needs. Criter structure, size	teria allow for rob ia include organiz e, and region, as w , academic rank/f	ation-level vell as provi	demograpi der-level fi	hics such as tyj ilters, includin	pe of ownership
Benchmark Tab	les - Report Criteria				
Metric	Clinical Compensation			Previous 📄 Next (	50 Run Report 📄 Print
Year	2015	•	RVU Year	Benchmark Year	•
Value	Median O Average		Organization Size	All	-
Report Type	All Organizations	•	Ownership	All	
Provider Type	Selected Criteria	-	Practice Type	All	•
Specialty	Selected Criteria	•	Primary Teaching	All	•
National Region	All	-	Compensation Plan Type	All	-
State			Tenure		_
State Subregion		•	Experience		-
Medical Home		•	Clinical FTE		-
Inpatient/Outpatient	All	•	GilligarFTE	All	•
Responsibility	All	•	Total FTE	All	•
CONFIDENTIAL 0100.010\351591(pptx)-E2				E	CG MANAGEMENT 21



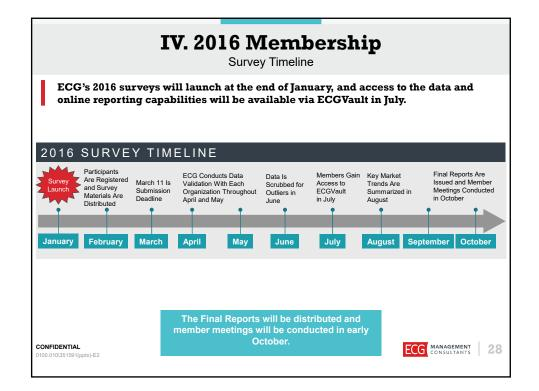










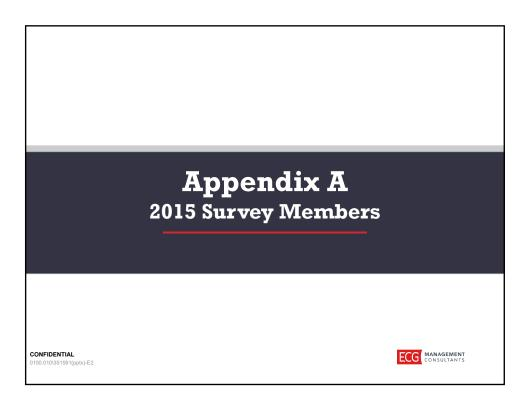


IV. 2016 Membership Membership Fee	
Membership in ECG's survey is typically \$5,000 per year. This fee is waived for organizations; thus, there is no cost for membership in the first year of particip	
» The annual membership fee is all-inclusive and covers the cost of performin survey.	g the
» There is no additional cost to obtain/access the compensation and production survey reports available via ECGVault.	on
> Unlimited users	
> Available 24/7	
<ul> <li>Current and historical data accessible</li> </ul>	
» There is no additional fee:	
<ul> <li>To participate in the member meeting.</li> </ul>	
<ul> <li>For most custom data requests.</li> </ul>	
CONFIDENTIAL 0100.010/351591(pptx)-E2	NT 29









Appendix . 2015 Pediatric Subspecialty Physician Comp	
ECG Pediatric Subspecialty Physician Com Organization	pensation Survey
Akron Children's Hospital	Akron, Ohio
All Children's Specialty Physicians	St. Petersburg, Florida
Banner Pediatric Specialists	Phoenix. Arizona
Baylor College of Medicine	Houston, Texas
Beaumont Health Physician Partners/Beaumont Medical Group	Southfield, Michigan
Billings Clinic	Billings, Montana
Catholic Health Initiatives	Denver, Colorado
Children's Healthcare of Atlanta	Atlanta, Georgia
Children's Hospital Los Angeles Medical Group	Los Angeles, California
Children's Hospitals and Clinics of Minnesota	Minneapolis, Minnesota
Children's Medical Group and Children's Surgical Specialty Group/CHKD	Norfolk, Virginia
Children's National Medical Center	Washington, D.C.
Children's University Medical Group	Seattle, Washington
CHOC Children's Specialists	Orange, California
Cincinnati Children's Hospital Medical Center	Cincinnati, Ohio
Connecticut Children's Specialty Group	Hartford, Connecticut
Cook Children's Medical Center	Fort Worth, Texas
Gillette Children's Specialty Healthcare	St. Paul, Minnesota
IDENTIAL	

2015 Pediatric Subspecialty Physician Comp	ensation Survey Members (continued)
Organization	Location
HCA Healthcare	Nashville, Tennessee
JPS Health Network/John Peter Smith Hospital	Fort Worth, Texas
Le Bonheur Children's Hospital	Memphis, Tennessee
Legacy Health	Portland, Oregon
Maine Medical Center/Maine Medical Partners	Scarborough, Maine
Mercy Health–West Michigan	Muskegon, Michigan
MultiCare Health System	Tacoma, Washington
Nicklaus Children's Hospital	Miami, Florida
Northeast Medical Group, Yale New Haven Health	Stratford, Connecticut
Norton Medical Group/Norton Healthcare	Louisville, Kentucky
Packard Children's Health Alliance	Menlo Park, California
Pediatric Associates	Lauderdale Lakes, Florida
Pediatric Multi-Specialty Medical Group/Children's Hospital Oakland	Oakland, California
Peyton Manning Children's Hospital at St. Vincent	Indianapolis, Indiana
Phoenix Children's Hospital	Phoenix, Arizona
Providence Medical Group–Spokane	Spokane, Washington
Rockford Health Physicians	Rockford, Illinois
Scott & White Clinic	Temple, Texas
Specialty Medical Group Central California	Madera, California
University of Alabama	Birmingham, Alabama

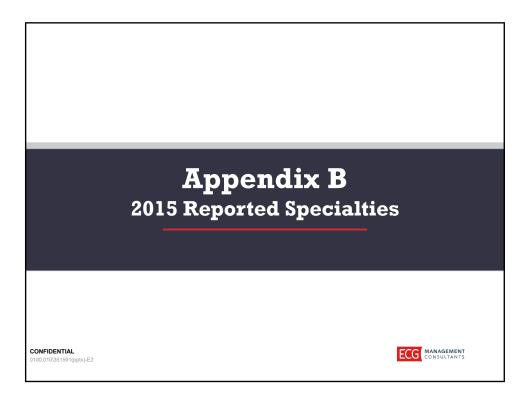
Organization	Location
The University of Kansas Medical Center	Kansas City, Kansas
University of Rochester Medical Center	Rochester, New York
University of Wisconsin Medical Foundation	Middleton, Wisconsin
University Physicians, University of Missouri Health Care	Columbia, Missouri
UT Le Bonheur Pediatric Specialists	Memphis, Tennessee
Vanderbilt University Medical Center	Nashville, Tennessee
Wake Forest Baptist Health	Winston-Salem, North Carolina
Warren Clinic	Tulsa, Oklahoma
Washington University School of Medicine/St. Louis Children's Hospital	St. Louis, Missouri
Weill Medical College of Cornell University	New York, New York

2015 Physician Compensation	Survey Members
ECG Physician Compensation	a Survey
Organization	Location
Adventist Health Medical Group	Portland, Oregon
Bassett Medical Group	Cooperstown, New York
Baylor College of Medicine	Houston, Texas
Beaumont Health Physician Partners/Beaumont Medical Group	Southfield, Michigan
Billings Clinic	Billings, Montana
Carilion Clinic	Roanoke, Virginia
Carle Physician Group	Urbana, Illinois
Catholic Health Initiatives	Denver, Colorado
Dreyer Medical Clinic	Aurora, Illinois
Dupage Medical Group	Downers Grove, Illinois
Edward Hospital and Health Services	Naperville, Illinois
The Everett Clinic	Everett, Washington
Evergreen Health Medical Center	Kirkland, Washington
Franciscan Medical Group	Tacoma, Washington
Grand Lake Physician Practices	St. Marys, Ohio
Group Health Permanente	Seattle, Washington
HCA Healthcare	Nashville, Tennessee
Intermountain Medical Group Clinics	Salt Lake City, Utah
The Iowa Clinic	West Des Moines, Iowa

<b>Appendix A</b> 2015 Physician Compensation Survey Members (continued)			
Organization	Location		
JPS Health Network/John Peter Smith Hospital	Fort Worth, Texas		
Legacy Health	Portland, Oregon		
Maine Medical Center/Maine Medical Partners	Scarborough, Maine		
Memorial Health System	Springfield, Illinois		
Mercy Health–West Michigan	Muskegon, Michigan		
Meritus Health/Meritus Enterprises	Hagerstown, Maryland		
MultiCare Health System	Tacoma, Washington		
North Mississippi Medical Center	Tupelo, Mississippi		
Northeast Medical Group, Yale New Haven Health System	Stratford, Connecticut		
Northwest Hospital & Medical Center	Seattle, Washington		
Northwest Permanente	Portland, Oregon		
Norton Medical Group/Norton Healthcare	Louisville, Kentucky		
Overlake Medical Clinics	Bellevue, Washington		
Palo Alto Medical Foundation	Mountain View, California		
PeaceHealth Medical Group	Vancouver, Washington		
Piedmont Physicians Group	Atlanta, Georgia		
The Polyclinic	Seattle, Washington		
Proliance Surgeons	Seattle, Washington		
Providence Medical Group–Oregon	Portland, Oregon		
Providence Medical Group–Spokane	Spokane, Washington		

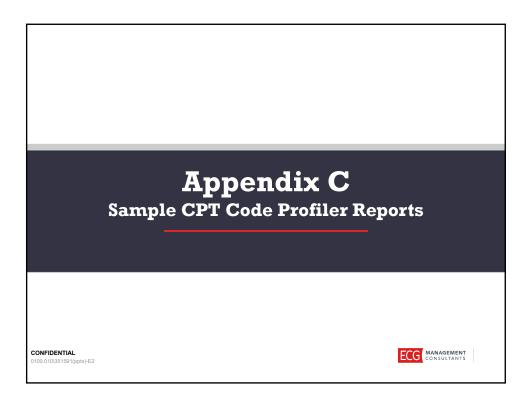
2015 Physician Compensation Survey Members (continued)				
Organization Location				
Quincy Medical Group	Quincy, Illinois			
Rochester Radiology Associates	Rochester, New York			
Salem Health	Salem, Oregon			
Scott & White Clinic	Temple, Texas			
Scripps Clinic	La Jolla, California			
Scripps Coastal Medical Center	San Diego, California			
Scripps Health Inpatient Providers Medical Group	San Diego, California			
SIU HealthCare	Springfield, Illinois			
Springfield Clinic	Springfield, Illinois			
Straub Clinic & Hospital	Honolulu, Hawaii			
SwedishAmerican Medical Group	Rockford, Illinois			
UnityPoint Clinic	Johnson, Iowa			
The University of Kansas Medical Center	Kansas City, Kansas			
University of North Texas Health Science Center	Fort Worth, Texas			
University of Rochester Medical Center	Rochester, New York			
University of Wisconsin Medical Foundation	Middleton, Wisconsin			
University Physicians, University of Missouri Health Care	Columbia, Missouri			
UW Neighborhood Clinics	Seattle, Washington			
Valley Medical Center	Renton, Washington			
Vanderbilt University Medical Center	Nashville, Tennessee			

<b>Appendix A</b> 2015 Physician Compensation Survey Members (continued)				
Organization Location				
Virginia Mason Medical Center	Seattle, Washington			
Wake Forest Baptist Health	Winston-Salem, North Carolina			
Warren Clinic	Tulsa, Oklahoma			
CONFIDENTIAL 0100.0101351591(ppbc)-E2	ECG MANAGEMENT A-7			

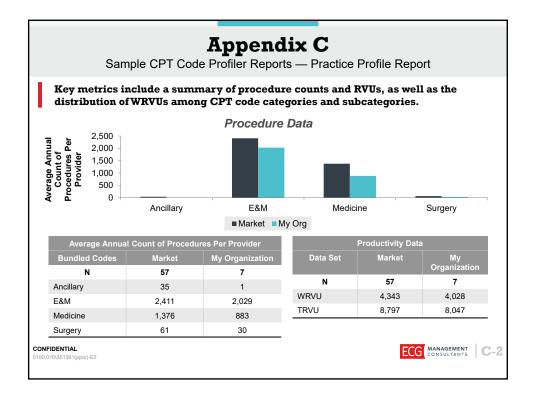


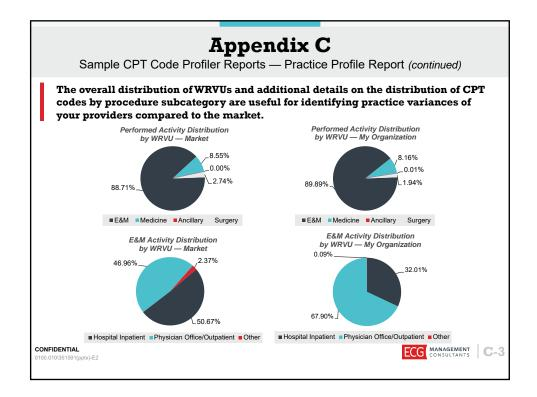
		<b>Dendix B</b> ed Pediatric Specialties	
	pecialties and four l	tric specialties: 30 medic APC provider types. Surgical Specialties	cal, 10 surgical, and Hospital-Based Specialties
<ul> <li>» Adolescent Medicine</li> <li>» Allergy/Immunology</li> <li>» Bone Marrow Transplant</li> <li>» Cardiology- Electrophysiology</li> <li>» Cardiology- Interventional</li> <li>» Cardiology-Invasive (Noninterventional)</li> <li>» Cardiology-Invasive</li> <li>» Child Abuse</li> <li>» Child Abuse</li> <li>» Dervelopmental/ Behavioral Medicine</li> <li>» Endocrinology</li> <li>» Epileptology</li> <li>» Gastroenterology</li> </ul>	<ul> <li>» General Pediatrics</li> <li>» Genetics</li> <li>» Gynecology Only</li> <li>» Hematology/Oncology</li> <li>» Infectious Disease</li> <li>» Internal Medicine-Pediatrics</li> <li>» Nephrology</li> <li>» Neurology</li> <li>» Pain and Palliative Care</li> <li>» Perinatology</li> <li>» Psychiatry</li> <li>» Pulmonary Medicine</li> <li>» Rehabilitation Medicine</li> <li>» Rehabilitation Medicine</li> <li>» Sleep Medicine</li> <li>» Sleep Medicine</li> <li>» Step Medicine</li> <li>» Urgent Care</li> </ul>	<ul> <li>&gt; Ophthalmology</li> <li>&gt; Otorhinolaryngology</li> <li>&gt; Surgery-Cardiothoracic</li> <li>&gt; Surgery-General</li> <li>&gt; Surgery-Orthopedic</li> <li>&gt; Surgery-Orthopedic (Spine)</li> <li>&gt; Surgery-Orthopedic (Sports Medicine)</li> <li>&gt; Surgery-Plastic</li> <li>&gt; Urology</li> </ul>	<ul> <li>Anesthesia–Pain Management</li> <li>Anesthesiology</li> <li>Cardiac Critical Care/Intensivist</li> <li>Cirtical Care/Intensivist</li> <li>Emergency Medicine</li> <li>Hospitalist</li> <li>Neonatology</li> <li>Pathology</li> <li>Radiology–Invasive</li> <li>Radiology–Invasive</li> <li>Radiology–Neuroradiology</li> <li>Radiology–Neuroradiology</li> <li>Radiology–Neuroradiology</li> <li>Radiology–Neuroradiology</li> <li>Radiology–Noninvasive</li> </ul>

Benchmarks are available for 98 specialties/provider types: 36 medical, 29 surgical, and 17 hospital-based specialties, as well as 5 primary care and 11 APC provider types.         Metry         Particle Specialties, as well as 5 primary care and 11 APC provider types.         Principal Specialties, as well as 5 primary care and 11 APC provider types.         Principal Specialties, as well as 5 primary care and 11 APC provider types.         Principal Specialties, as well as 5 primary care and 11 APC provider types.         Particle Specialties, as well as 5 primary care and 11 APC provider types.         Principal Specialties, as well as 5 primary care and 11 APC provider types.         Particle Specialties, as well as 5 primary care and 11 APC provider types.         Particle Specialties, as well as 5 primary care and 11 APC provider types.         Particle Specialties, as well as 5 primary care and 11 APC provider types.         Particle Specialties, as well as 5 primary care and 11 APC provider types.         Particle Specialties, as well as 5 primary care and 11 APC provider types.         Particle Specialties, as well as 5 primary care and 11 APC provider types.         Particle Specialties, as well as 5 primary care and 11 APC provider types.         Particle Specialties, as well as 5 primary care and 11 APC provider types.         Particle Specialties, as well as 5 primary care and 11 APC prove primary care primary care and 11 APC provider types.         Particle Specialties.         Parematology			ppendix B eported Adult Specialties	
» Pediaucs-General " royanologia ( n.b.)	hospital-based sp Medical S Allergy/Immunology Cardiology- Electrophysiology Cardiology-Interventional Cardiology-Intoxive Cardiology-Invasive Cardiology-Invasive Cardiology-Nuclear Dermatology Dermatology Dermatopathology Dermatoretorlogy Cardiology-Nuclear Cardiology-Nuclear Cardiology-Nuclear Cardiology-Nuclear Cardiology-Nuclear Cardiology-Nuclear Cardiology-Nuclear Cardiology-Nuclear Cardiology-Nuclear Cardiology-Nuclear Cardiology Only Neurology Neurology Neurology Neurology-Stroke Cocupational Medicine Concology Only Cothopedic-Monsurgical Pain Management	ecialties, as well as pecialties > Physical Medicine and Rehabilitation > Poychiatry > Psychiatry > Psychiatry > Reproductive Endocrinology > Rheumatology > Rheumatology > Sports Medicine > Urogynecology > Wound Care and Hyperbaric Medicine Surgical Specialties > Dermatology–Mohs Surgery > Obthalmology– Ophthalmology– Ophthalmology– Ophthalmology– Ophthalmology– Ophthalmology– Ophthalmology– Ophthalmology– Surgery > Ophthalmology– Surgery > Ophthalmology– Surgery > Ophthalmology– Surgery > Ophthalmology– Surgery > Ophthalmology–Setina Surgery > Othininolayngology	5 primary care and 11 APC pro Surgery-Bariatric » Surgery-Bariatric » Surgery-Cardiolvascular » Surgery-Cardiolvascular » Surgery-Cardiolvascular » Surgery-Cardiolvascular » Surgery-Corton Affectal » Surgery-Cortopedic » Surgery-Orthopedic (And) » Surgery-Orthopedic (Idand) » Surgery-Orthopedic (Idand) » Surgery-Orthopedic (Sports Medicine) » Surgery-Orthopedic (Taruma) » Surgery-Transplant » Surgery-Transplant » Surgery-Transplant » Surgery-Taruma » Surgery-Tarusma » Sur	ovider types. Hospital-Based Specialties Anesthesia-Pain Management Anesthesiology Critical Care/Intensivist Emergency Medicine Famity Medicine-Hospitalist Internal Medicine-Hospitalist Internal Medicine-Hospitalist Internal Medicine-Hospitalist Neonatology Obstetrics/Cynecology-Hospitalist Pathology Pathology-Clinical Only Pathology-Clinical Only Pathology-Clinical Only Pathology-Clinical Only Radiology-Nuclear Medicine Radiology-Nuclear Medicine Certified Ruisse Midwife Certified Registered Nurse Anesthetist Licensed Clinical Social Worker Neuropsychologist (Ph.D.) Nurse Praditioner Optionerist Physician Assistant-Nonsurgical Physician Assistant-Nonsurgical



	ndix C r Reports — Report Criteria
CPT code reports can be customized usine nhance your analysis.	ng various report criteria to further
Organization-Level Report Criteria           » Organization Size — Pulls data for providers who practice           » Ownership — Selects providers who practice within in independent medical groups, or all providers           » Region — Limits data to providers who are practicing with the providers who are practice with the providers who are providers who are providers who are providers who are practice with the providers who are practice with the providers who are practice with the providers who are providers who are practice with the providers who are practice with the providers who are practice with the providers who are providers who are practice with the providers who are practing with the prace with the providers who are practice with the pra	tegrated health systems, providers who practice within
<ul> <li>Provider-Level Report Criteria</li> <li>Quartile — Pulls the CPT activity of providers above the median or above the 75th percentile for WRVUs</li> <li>Experience — Selects data for providers who are new, providers who are established, or all providers</li> <li>Clinical FTE — Selects providers within a specific clinical FTE ange</li> <li>Inpatient/Outpatient Responsibilities — Isolates the CPT activity of providers working in the inpatient environment, outpatient environment, or both environments</li> </ul>	<ul> <li>State — Limits data to providers who are practicing within a specific state(s)</li> <li>Payor — Pulls the CPT code data for codes billed to Medicare or non-Medicare payors</li> <li>Procedure Category — Isolates the CPT activity by E&amp;M, ancillary, medicine, and surgery</li> <li>Procedure Subcategory — Isolates the CPT activity for 42 subcategories focused largely on body systems</li> <li>Grouped CPT Codes — Isolates the CPT activity for specified ranges of codes</li> </ul>
<ul> <li>Medical Home — Selects providers who are participating in a medical home</li> <li>CONFIDENTIAL 0100.010/351591(pptx)-E2</li> </ul>	» Place of Service — Isolates the CPT activity for one or more places of service (e.g., physician office)           ECC         MANAGEMENT CONSULTANTS         C-1





## ECG WEBINAR JANUARY 13, 2016

		Sample	CPT	Cod	e Prot	tiler	Rep	ports — Top (	CPT C	ode	Rep	ort	
		CPT code rep ances to the n			le ran	king	js of	codes to faci	litate	an a	nalys	is of	
_	Varia	Market (N: 57 Prov		•		_		Mu	Organization	N: 7 Provi	dore)		
									Organization			Average Count	Average Count
Rank	CPT Code	CPT Description	Average Count Per Provider	WRVU	Rank (My Org.)	Rank	CPT	CPT Description	Average Count Per Provider	WRVU	Rank (Market)	Per Provider Variance With Market	Per Provider % Variance With Market
1		Subsequent hospital care	535.5	2.00	(wy Org.) 14	1		Office/outpatient visit est	639.4	1.50	(Intal Ket)	178	39
2	99214	Office/outpatient visit est	461.0	1.50	1	2	94010	Breathing capacity test	583.6	0.17	10	513	726
3	99232	Subsequent hospital care	358.4	1.39	3	3	99232	Subsequent hospital care	337.9	1.39	3	-21	-6
4		Percut allergy skin tests	317.4	0.01		4		Office/outpatient visit est	220.3	2.11	5	-11	-5
	99215	Office/outpatient visit est	231.8	2.11	4	5		Office consultation	156.2	3.02	9	70	80
6	99213	Office/outpatient visit est	226.0	0.97	6	6	99213	Office/outpatient visit est	128.0	0.97	6	-98	-43
7	9401026	Breathing capacity test	145.7	0.17	-	7	99231	Subsequent hospital care	115.1	0.76	17	73	175
8	9406026	Evaluation of wheezing	129.3	0.26	-	8	99245	Office consultation	100.4	3.77	15	56	124
9	99244	Office consultation	86.7	3.02	5	9	94060	Evaluation of wheezing	79.3	0.26	18	40	100
10	94010	Breathing capacity test	70.6	0.17	2	10	99238	Hospital discharge day	63.0	1.28	26	38	155
11	9581026	Polysomnography 4 or more	70.5	2.50		11	95810	Polysomnography 4 or more	58.8	2.50	109	58	5,172
12	94760	Measure blood oxygen level	66.9	0.00	31	12	94726	Pulm funct tst plethysmograp	55.8	0.26	89	54	2,777
13		Respiratory flow volume loop	52.3	0.31	-	13	99222	Initial hospital care	40.4	2.61	38	23	135
14		Office/outpatient visit new	45.1	2.43	25	14		Subsequent hospital care	29.2	2.00	1	-506	-95
15		Office consultation	44.9	3.77	8	15	99254	Inpatient consultation	29.0	3.29	20	-6	-17
16	94375	Respiratory flow volume loop	44.8	0.31	56	16		Office consultation	28.5	1.88	31	6	29
17		Subsequent hospital care	41.9	0.76	7	17		Pulmonary stress test/simple	27.0	0.64	155	27	5,610
18	94060	Evaluation of wheezing	39.6	0.26	9	18	94770 99253	Exhaled carbon dioxide test	22.2	0.15	48	12	108
19 20		Inpatient consultation Inpatient consultation	37.1 35.0	4.00	34 15	20	99253	Inpatient consultation Initial observation care	19.7	2.27	30	-3	-11 440
21	94003 94760 59	Vent mgmt inpat subq day Measure blood oxygen level	33.8 33.4	1.37		21		Observation care discharge C0 diffuse capacity	15.2	1.28	68 91	12	314 783
	94760 59	Pulm funct tst plethysmograp	32.4	0.00	-	22	94729	Initial hospital care	12.4	3.86	24	-19	-61
24		Initial hospital care	31.9	3.86	23	24		Dx bronchoscope/lavage	12.4	2.88	24	-13	-53
	31624	Dx bronchoscope/lavage	26.0	2.88	24	25		Office/outpatient visit new	11.5	2.43	14	-34	-74
		WRVU. Top 25		1.36				ted WRVU. Top 25		1.38			
Averag	e Weighter	WRVU, Total		1.30		Averag	ge Weigh	ted WRVU, Total		1.39			
lotal,	Top 25		3,198			Total,	Top 25		2,819				
	All CPT Co	des.	3.857			Total	AII CPT C	oder.	2.943				

